UNIVERSITY ADMISSIONS

CHAPTER 2

The UGC selects students for admission to undergraduate courses conducted in national Universities and several Higher Educational Institutes which have been set up under Universities Act.

This Chapter represents the summary of undergraduate students admitted to said Universities & HEIs for the intake year of 2009/2010 based on the results of the 2009 GCE (A/L). Therefore undergraduate admissions refers to the count of students admitted to said Universities & HEIs by UGC in relevant intake year.

NUMBER OF CANDIDATES QUALIFYING AND ADMITTED TO HIGHER EDUCATIONAL INSTITUTIONS FOR UNDERGRADUATE STUDIES

(Academic	Years	2006/2007	- 2009/2010)
-----------	-------	-----------	--------------

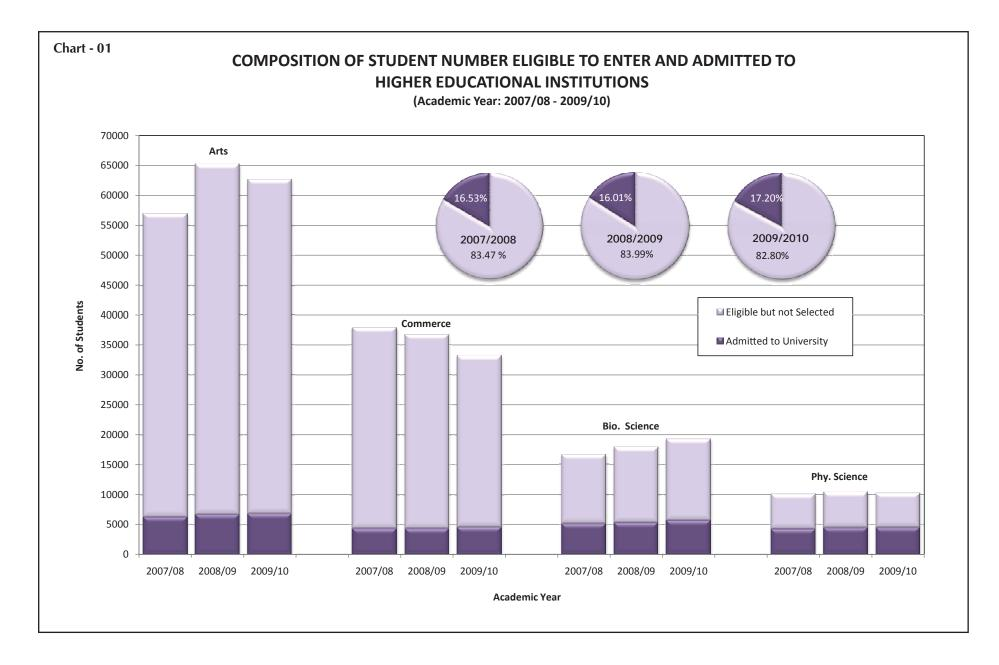
Year of GC	CE (A/L)		2006			2007			2008			2009	
Year of Adı	mission		2006/2007			2007/2008			2008/2009			2009/2010	
Subject Str.	Lieg.	Vo. Qualifier *	No. Admitted	Percentiage	Vo. Qualifier *	No. Admited	Percentinge	Vo. Qualifier *	No. Admited	Percentage	Vo. Qualifier *	No. Admitted	Percentage
	Total	53582	5849	10.92	56917	6307	11.08	65235	6693	10.26	62676	6841	10.91
Arts	Female	38865	4519	11.63	41860	4854	11.60	47956	5179	10.80	46246	5360	11.59
Commerce	Total	39758	3252	8.18	37861	4357	11.51	36707	4337	11.82	33202	4583	13.80
Commerce	Female	22536	1753	7.78	21326	2429	11.39	20215	2388	11.81	18148	2521	13.89
Physical	Total	10897	3711	34.06	10018	4241	42.33	10408	4493	43.17	10164	4467	43.95
Science	Female	3362	873	25.97	3056	1090	35.67	3036	1111	36.59	3069	1091	35.55
Biological	Total	15718	4384	27.89	16625	5164	31.06	17886	5323	29.76	19242	5656	29.39
Science	Female	9882	2580	26.11	10826	3211	29.66	11655	3339	28.65	12736	3559	27.94
Total	Total	119955	17196	14.34	121421	20069	16.53	130236	20846	16.01	125284	21547	17.20
TUTAT	Female	74645	9725	13.03	77068	11584	15.03	82862	12017	14.50	80199	12531	15.62

Notes

(1) * All the candidates who attained the minimum requirements laid down by the UGC for admission to the universities at the GCE (A/L) Examination.

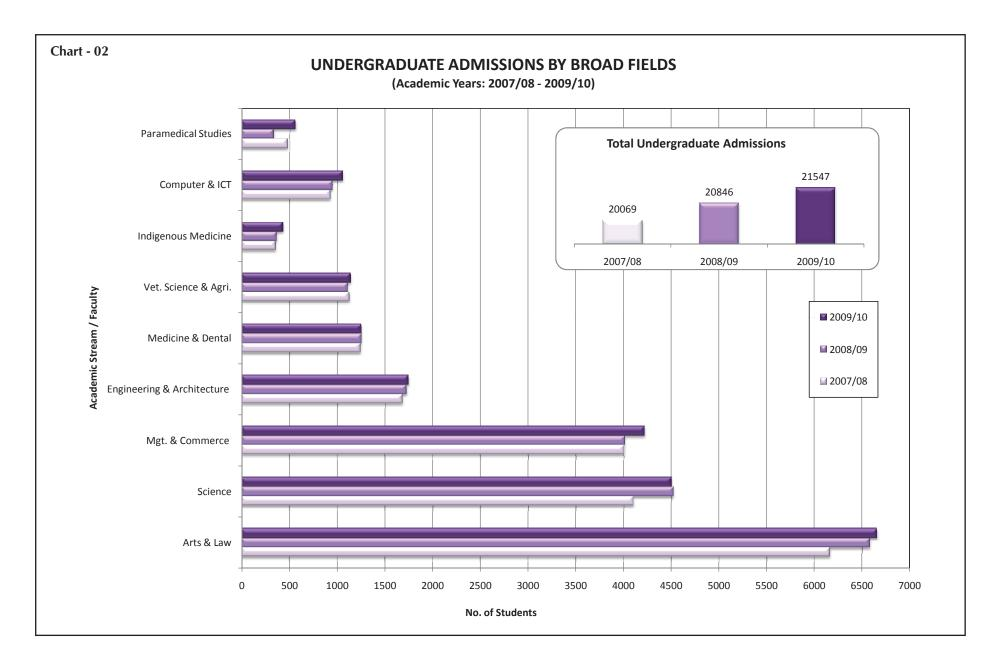
(2) "No. Admitted" includes students who were admitted to Higher Educational Institutions based on the Admission Criteria.

(3) In the year of intake 2008/2009, additonal intake of 177 students admitted to the University of Peradeniya for Allied Health Science courses as a supplementary intake according to the order of the supreme court is excluded.



UNDERGRADUATE ADMISSIONS BY ACADEMIC STREAM AND SEX

Academic Stream	Sex	Colombo	Peradeniya	Sri Jayewardenepura	Kelaniya	Moratuwa	Jaffna	Ruhuna	Eastern	South Eastern	Rajarata	Sabaragamuwa	Wayamba	Uva	Visual and Performing Arts	Institute of Indigenous Medicine	Gampaha Wickramarachchi Ayurveda Institute	University of Colombo School of Computing	Swami Vipulananda Institute	Total
Arts	Female	656	551	536	838		502	353	242	285	276	207			291				188	4925
7410	Total	809	705	684	1072		631	465	325	356	352	271			394				236	6300
Law	Female	214	41				43													298
	Total	251	47				55													353
Management &	Female	249	74	605	304		138	200	127	88	155	171	148	60						2319
Commerce	Total	438	152	1111	535		261	334	273	191	311	267	246	101						4220
Medicine	Female	86	98	90	99		43	71	33		110									630
	Total	190	195	148	159		100	140	54		180									1166
Dental Surgery	Female		46																	46
	Total		81																	81
Veterinary Science	Female		59																	59
	Total		101																	101
Agriculture	Female		141				42	100	80		105	61	76	63						668
	Total		219				75	162	122		151	95	110	102						1036
Indigenous Medicine	Female						44		1							156	102			303
inaigenous medicine	Total						72		2							218	135			427
Paramedical Studies *1	Female	23	98	63	36		61	81	14											376
	Total	31	166	77	50		90	116	27											557



UNDERGRADUATE ADMISSIONS BY ACADEMIC STREAM AND SEX

(Academic Year 2009/2010)

Academic Stream	Sex	Colombo	Peradeniya	Sri Jayewardenepura	Kelaniya	Moratuwa	Jaffna	Ruhuna	Eastern	South Eastern	Rajarata	Sabaragamuwa	Wayamba	Uva	Visual and Performing Arts	Institute of Indigenous Medicine	Gampaha Wickramarachchi Ayurveda Institute	University of Colombo School of Computing	Swami Vipulananda Institute	Total
Engineering	Female		82			128		33												243
Lingineering	Total		413			724		205												1342
Architecture/Quantity	Female					150														150
Surveying * ²	Total					310														310
Fashion Design/ Transport & Logistic	Female					38														38
Management	Total					92														92
Computer	Female		32	22	20	56	49	12		48	40	31		50				60		420
Sc./MIT/IT/ICT/BIS * ³	Total		52	51	50	135	121	59		84	75	81		102				245		1055
Science * ⁴	Female	239	264	251	224		83	200	154	85	138	114	162	137						2051
	Total	540	580	487	529		236	461	346	205	271	282	315	249						4501
Total	Female	1467	1486	1567	1521 2395	372 1261	1005 1641	1050 1942	651 1149	506 836	824 1340	584 996	386 671	310 554	291 394	156 218	102 135	60 245	188	
	Total	2259	2711	2558	2395	1201	1041	1942	1149	036	1340	996	67 I	554	394	218	135	245	236	21541

Note:

(1) Academic year 2009/2010 exclude 6 students who were selected but not admitted as minimum requirements were not fulfilled for common general paper.

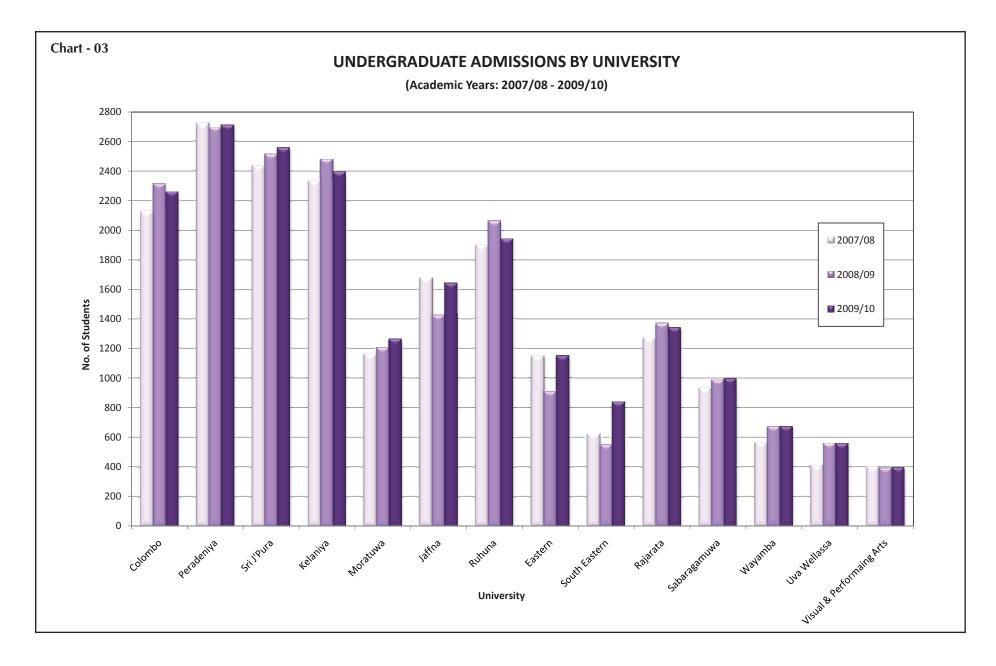
(2) Colombo, Jaffna and Eastern Universities include Sri Palee, Vavuniya and Trincomalee Campuses respectively.

(3) *1 Paramedical Studies includes Nursing, Pharmacy, Medical Laboratories Sciences, Radiography & Physiotheraphy at Peradeniya, Physiotheraphy at Colombo, Medical Lab. Sciences, Nursing & Pharmacy at Sri Jayewardenepura, Speech and Hearing Sciences at Kelaniya, Nursing, Pharmacy and Medical Lab Sciences at Ruhuna, Nursing, Pharmacy & Medical Lab. Science at Jaffna and Nursing at Eastern University.

(4) *2 Architecture/Quantity Surveying includes Design, Town & Country Planning and Facilities Management also.

(5) *3 Includes the Computation & Management Programme at University of Peradeniya and Information Technology and Management at University of Moratuwa also.

(6) *4 Includes Biological Sciences, Physical Sciences, Food Sciences, Fisheries & Marine Sciences and Physical Education courses.



UNDERGRADUATE ADMISSIONS BY DISTRICT

Course of Study	Colombo	Gampaha	Kalutara	Matale	Kandy	Nuwara Eliya	Galle	Matara	Hambantota	Jaffna	Kilinochchi	Mannar	Mullaitivu	Vavuniya	Trincomalee	Batticaloa	Ampara	Puttalam	Kurunegala	Anuradhapura	Polonnaruwa	Badulla	Monaragala	Kegalle	Ratnapura	Special Intake *	Total
Medicine	228	95	49	19	82	29	74	73	39	39	6	5	6	8	16	24	27	30	85	38	16	42	22	35	60	19	1166
Dental Surgery	23	4	2	1	3	2	2	7	7	2	1	1	1	1	1	1	2	2	3	2	1	2	1	2	3	4	81
Veterinary Science	18	6	3	2	7	2	8	8	3	3	1	1	1	1	1	2	2	2	9	3	1	3	1	8	4	1	101
Agriculture	73	61	37	13	48	17	58	48	30	58	1	4	1	4	8	19	21	20	54	20	9	20	12	34	31	14	715
Food & Nutrition	11	7	4	2	6	2	6	7	7	4		1	1	1	2	2	2	4	7	3	1	3	1	7	9	2	102
Biological Science	207	96	69	19	96	27	75	50	43	29		7		6	13	19	26	34	91	33	14	39	15	42	53	32	1135
Applied Sciences (Bio.Sc)	37	17	14	3	18	5	16	10	5	7		1		1	3	4	4	5	24	7	3	7	3	9	9	4	216
Engineering	224	99	46	18	94	33	87	78	41	72	6	6	3	13	19	22	28	34	93	39	17	45	18	36	52	14	1237
Engineering (Em)	10	3	1	1	2	1	3	7	2	4		1		1	1	1	1	1	2	1	1	1	1	1	2	5	54
Engineering (Tm)	11	3	1	1	2	1	1	11	1	2		1		1	1	1	1	1	2	1	1	1	1	1	2	2	51
Quantity Surveying	21	6	3	1	4	2	7	8	3	15	1	1		1	1	2	2	2	4	3	1	3	1	2	4	3	101
Computer Science	57	16	12	3	17	7	26	20	10	11		1		1	3	5	5	7	23	7	4	8	4	6	10	5	268
Physical Science	308	166	96	26	139	42	121	102	64	73		10		9	21	30	36	43	134	55	23	61	24	63	69	33	1748
Surveying Science	5	3	3	1	4	2	10	6	2	6		1		1	1	1	2	1	8	2	1	2	1	2	2	3	70
Applied Sciences (Phy.Sc)	84	22	19	5	24	9	33	33	8	9		1		2	4	6	8	9	14	10	5	11	5	9	14	10	354
Management	609	351	167	56	209	86	238	133	84	83	17	11	17	23	42	65	75	109	247	112	49	112	52	111	212	52	3322
Estate Mgt.& Valuation	4	4	3	1	5	1	6	1	1	3	1	1	1	1	1	2	2	2	3	6	2	3	1	1	4	2	62
Commerce	52	32	22	6	28	13	81	20	11	10	2	2	2	7	6	8	10	14	47	15	6	15	7	17	39	27	499
Arts	208	214	224	80	195	86	366	271	187	170	29	25	31	40	36	92	112	107	406	120	42	124	111	208	318 10	050	4852
Arts (Sp) / Mass Media		5	8	2	4		8	8	2								1	5	5	2		7	2	7	7	1	74
Arts (SAB)	21	24	17	1	4	4	27	23	8	2		3	1	8			5		8	6	1	3	4	3	25	13	211
Management Studies (TV)	23	17	4	3	7	5	7	13	4	6	3	2	2	4	2	10	6	4	11	5	2	4	2	4	7	4	161
Architecture	11	6	7	1	5		3	3	1									4	4	2		1		6	1	1	56
Design	12	9	4		6		1	3	1									1	9	1			1	1	1		50
Law	48	31	18	8	20	9	28	20	8	7	2	1	2	3	5	7	9	14	22	12	5	17	5	14	31	7	353
Information Technology	28	6	3	1	5	2	7	12	4	2		1		1	1	2	2	2	4	3	1	3	1	3	4	2	100
Management & Information Technology	8	4	3	1	2	1	4	7	1	2		1		1	1	1	1	1	3	1	1	1	1	1	2	1	50
Managemet & Information Technology (SEUSL)	12	5	2	1	3	2	2	5	1	2	1	2	1	1	2	7	14	2	3	2	1	3	1	2	4	3	84
Public Management (Special)	7	4	2	1	5	3	6	4	1	6	1	1	1	1	2	3	3	2	4	2	1	3	1	4	7	1	76
Communication Studies			5	1		4	6	6	3	2		1		1	1	3	1	2	1		1	2	1	4	3	1	49

UNDERGRADUATE ADMISSIONS BY DISTRICT

Course of Study	Colombo	Gampaha	Kalutara	Matale	Kandy	Nuwara Eliya	Galle	Matara	Hambantota	Jaffna	Kilinochchi	Mannar	Mullaitivu	Vavuniya	Trincomalee	Batticaloa	Ampara	Puttalam	Kurunegala	Anuradhapura	Polonnaruwa	Badulla	Monaragala	Kegalle	Ratnapura	Special Intake *	Total
Town & Country Planning	6	3	1	1	2	1	9	2	1	2	1	1	1	2	1	1	2	1	3	1	1	2	1	1	3	2	52
Peace & Conflict Resolution	2	3	6	1			4	1	3			2				2	1		5				2	4		2	38
Ayurvedic Medicine & Surgery	60	40	26	5	12		35	26	17									3	27	7	1	6	3	11	10	7	296
Unani Medicine & Surgery	5	4	4	4	9	4				5					2	1	8	2	2					5		2	57
Fashion Design & Product Development	12	2	3	1	2		3	1	1									1	4	1		1		2	5		39
Food Production & Technology Management	6	4	2	2	2	1	2	5	1	9	1	1		1	1	1	4	1	4	2	1	2	1	2	3	4	63
Food Science & Technology	18	5	5	1	5	2	10	7	4	2		1	1	1	1	2	2	2	6	2	1	2	1	3	3		87
Siddha Medicine	4				4					40				7		2	10							3		4	74
Nursing	18	14	8	4	8	5	14	14	19	12		1		1	2	4	4	9	20	8	3	6	3	8	18	2	205
Information & Communication Technology	68	20	13	3	15	6	14	12	5	6		1		1	3	4	5	6	17	6	2	7	1	5	8	4	232
Agricultural Technology & Management	22	15	9	3	20	5	18	14	16	8	1	1	1	1	3	4	4	6	16	6	3	6	3	14	11	9	219
Arts (Sp) / Performing Arts	2	9	9	2	1		9	5	5						1			2	12	3	1	5		5	2	2	75
Music-Vipulananda	1				2					41	5	2	3	7	6	10	4	1				1					83
Dance-Vipulananda	4				1					15	1	2	1	7	3	10	8										52
Information Technology & Management	6	2	2	1	1	1	2	4	1	1		1		1	1	1	1	1	1	1	1	1	1	1	1	1	35
Health Promotion	5	3	1	2	2	1	1	8	2	2		1		1	1	3	1	1	5	1	1	1	1	3	2	2	51
Pharmacy	14	7	6	2	4	3	13	8	6	2		1		1	1	2	2	3	10	3	1	3	1	2	8	4	107
Medical Laboratory Sciences	12	6	4	1	11	2	5	11	7	2		1	1	1	1	2	2	2	9	3	1	3	1	4	7	2	101
Radiography	6	1	1	1	1	1	2	2	3	1		1		1	1	1	1	1	1	1	1	1	1	3	1		34
Physiotherapy	13	3	2	1	2	1	4	8	2	1	1	1	1	1	1	1	1	1	2	2	1	2	1	4	2	1	60
Environmental Conservation & Management	12	3	1	2	6	1	2	2	1	1		1		1	1	1	2	1	2	1	1	2	1	1	3	10	59
Facilities Management	7	3	3	1	3	1	2	5	1	4	1	1		1	2	1	1	1	3	1	1	1	1	1	3	2	51
Transport & Logistics Management	10	3	1	1	2	1	5	9	1	1		1		1	1	1	1	1	2	1	1	1	1	1	2	4	53
Molecular Biology And Biochemistry	19	3	2	1	2	1	6	3	2	1	1	1	1	1	1	1	1	1	2	2	1	2	1	1	2	3	62
Industrial Statistics & Mathematical Finance	9	3	3	1	4	1	3	6	1	8		1		1	1	1	1	1	4	2	1	2	1	1	2	1	59
Statistics & Operations Research	4	3	1	1	5	1	4	8	1	3		1		1	1	1	1	1	5	1	1	1	1	1	2	3	52
Computation & Management	3	4	2	1	4	1	4	1	2	2	1	1	1	1	2	3	1	2	5	2	1	1	1	1	3	2	52
Fisheries & Marine Sciences	9	3	2	1	3	1	4	3	4	3		1		1	1	1	1	3	4	2	1	3	1	3	6	2	63
Islamic Studies		3	2	3	4		1	3							8	16	25	16	12	3			1	1		1	99
Science & Technology	5	3	1	2	6	1	3	2	1	9		1		1	1	1	1	1	2	1	1	1	1	2	2	3	52

UNDERGRADUATE ADMISSIONS BY DISTRICT

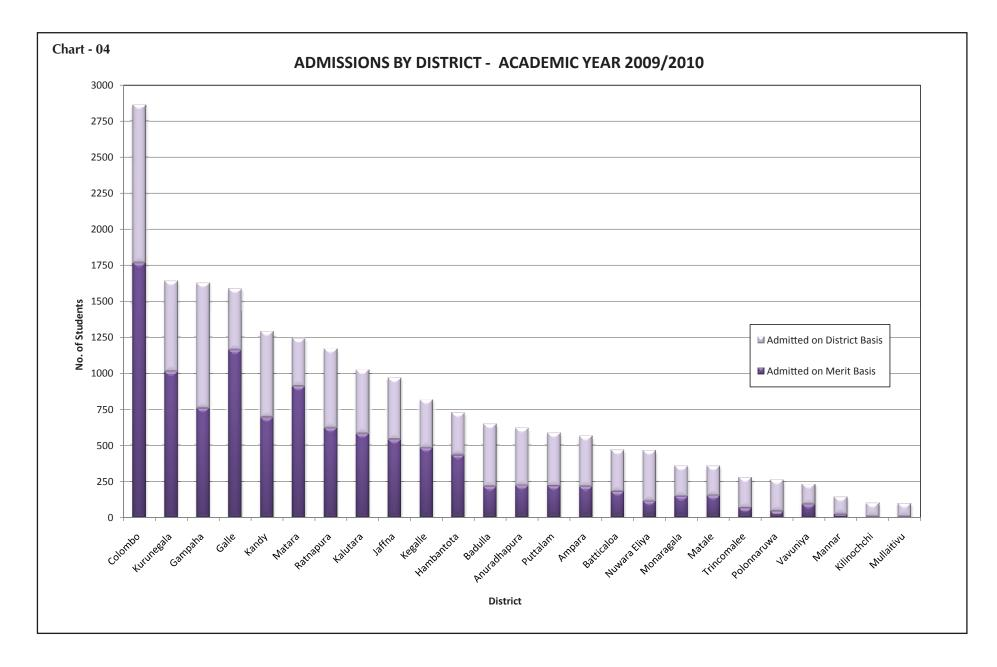
(Academic Year 2009/2010)

Course of Study	Colombo	Gampaha	Kalutara	Matale	Kandy	Nuwara Eliya	Galle	Matara	Hambantota	Jaffna	Kilinochchi	Mannar	Mullaitivu	Vavuniya	Trincomalee	Batticaloa	Ampara	Puttalam	Kurunegala	Anuradhapura	Polonnaruwa	Badulla	Monaragala	Kegalle	Ratnapura	Special Intake *	Total
Computer Science & Technology	4	3	2	1	3	1	1	4	1	9		1		1	1	1	4	1	2	1	1	1	1	3	2	3	52
Entrepreneurship & Management	13	3	1	1	2	1	2	6	1	2		1		1	1	1	1	1	2	1	1	1	1	2	3	1	50
Animal Science	4	3	2	2	5	1	6	3	1	1		1		1	1	1	1	1	4	1	1	3	1	3	2		49
Animal Science & Fisheries	4	3	2	1	3	1	3	7	3	2		1		1	1	1	1	1	6	1	1	1	1	2	2	2	51
Music-UJA	2			1						48	6	4	9	16	6	4	4										100
Music-UVPA	16	10	8	3	9	2	7	6	6								3	4	18	8	3	9	6	9	9	6	142
Dance-UJA	1			1	1					38	3	2	2	8	2	8	5									1	72
Dance-UVPA	16	20	7	4	10	6	11	11	7						2		3	7	15	8	3	6	4	15	10	7	172
Art & Design						1				12				2		4	3	3	2					2			29
Art & Scupiture	6	5	6	1	5	1	2	5	3						1		1	1	5	5	1	2	1	2	5	3	61
Drama & Theatre-Vipulananda	3	1			2					21	1	1	1	2	3	10	6									1	52
Drama & Theatre-UVPA	1	2	1		2	1	3	1	2										3	1	1				1		19
Visual & Technological Arts	1				1					6	1	1	1	2	2	6	9	10	4	4				2			50
Export Agriculture	4	3	1	2	9	1	4	2	1	1		1		1	1	1	1	1	2	1	1	2	1	6	2	2	51
Tea Technology & Value Addition	3	6	1	1	4	1	5	1	2	2		1		1	1	1	1	1	6	1	1	1	1	4	3	2	51
Industrial Information Technology	5	3	2	2	6	1	4	3	1	2		1		1	1	1	2	2	3	1	1	1	1	2	3	1	50
Mineral Resources & Technology	6	3	2	1	5	1	4	4	1	4		1		1	1	1	1	1	2	2	1	1	1	3	2	1	50
Physical Education	5	5	3		3		3	2		1							2		5			2		2	4	5	42
Aquatic Resources Technology	5	3	1	1	8	1	3	4	2	1		1		1	1	1	1	1	4	1	1	1	1	3	3		49
Palm And Latex Technology & Value Addition	3	4	3	1	5	1	6	3	1	1		1		1	1	1	1	1	5	1	1	1	1	4	2		49
Business Information Systems (Special)	5	3	2	1	4	1	5	1	1	1	1	1	1	1	1	2	1	3	3	2	1	1	1	1	6	1	51
Hospitality, Tourism & Events Management	4	5	2	1	2	1	6	5	1	1		1		2	2	1	2	1	5	1	1	1	1	1	2	2	51
Computing & Information Systems	18	10	6	2	7		7	4	1	2					1		2	2	7			2	1	3	5	1	81
Sports Sciences & Management	6	3	2	1	5	1	4	1		1				1			1	1	4			1	1	1	3	1	38
Speech & Language Therapy	4	8	1	2	2	1	3	3	1	1	1	1		1	2	1	1	2	6	1	1	1	2	1	2	1	50
Arabic Language		33	1												2	4	5	6	12	2	1			9			75
Total	2861	1627	1024	357	1290	464	1585	1243	725	967	98	141	96	230	276	467	565	586	1640	619	260	647	358	816 1	169	1436	21547

Note:

(1) The first column lists out the major study programmes to which the students were admitted in 2009/10 university admissions.

(2) * Students admitted on the basis of special categories, on the recommendations of the Appeals Committee and the Additional intake are shown under the "Special Intake" at the end of the listing of Districts.



UNDERGRADUATE ADMISSIONS BY ACADEMIC STREAM, DISTRICT AND ADMITTED CATEGORY

Academic Stream		Colombo	Gampaha	Kalutara	Matale	Kandy	Nuwara Eliya	Galle	Matara	Hambantota	Jaffna	Kilinochchi	Mannar	Mullaitivu	Vavuniya	Trincomalee	Batticaloa	Ampara	Puttalam	Kurunegala	Anuradhapura	Polonnaruwa	Badulla	Monaragala	Kegalle	Ratnapura	Special Intake *	Total
	Merit	177	304	280	94	203	98	430	329	219	264	6	22	6	63	47	135	145	149	486	145	33	145	127	258	364		4529
Arts	Other	107	25	14	6	38	7	14	11	7	91	40	21	43	30	26	33	50	15	23	17	21	14	5	14		1088	1776
	Merit	25	11	8	3	7		18	12	2					1	1	1	2	5	8	3		7		6	18		138
Law	Other	23	20	10	5	13	9	10	8	6	7	2	1	2	2	4	6	7	9	14	9	5	10	5	8	13	7	215
Management &	Merit	433	178	78	14	101	8	228	89	25	25	1			12	5	18	13	29	148	31	7	21	5	49	123		1641
Commerce	Other	279	238	123	55	157	102	118	93	78	86	23	19	23	27	51	72	86	104	171	111	55	118	60	91	151	89	2580
has distant	Merit	151	29	14	4	39	1	41	48	18	10				2	2	4	3	1	38	7	1	9	6	10	18		456
Medicine	Other	77	66	35	15	43	28	33	25	21	29	6	5	6	6	14	20	24	29	47	31	15	33	16	25	42	19	710
Dental Surgery	Merit	18							5	5																		28
Dental Surgery	Other	5	4	2	1	3	2	2	2	2	2	1	1	1	1	1	1	2	2	3	2	1	2	1	2	3	4	53
Veterinary Science	Merit	11			1	3		5	6	1										5					6			38
Vetermary Science	Other	7	6	3	1	4	2	3	2	2	3	1	1	1	1	1	2	2	2	4	3	1	3	1	2	4	1	63
AgricIture	Merit	35	26	19	5	42		57	42	30	41						7	7	3	36	1		1	2	36	10		400
	Other	67	59	29	14	39	24	28	23	19	28	2	7	2	7	13	18	20	25	42	27	14	28	15	22	37	27	636
Indigeneous Medicine	Merit	69	44	30	9	25	4	35	26	17	45				7	2	3	18	5	29	7	1	6	3	19	10		414
	Other																										13	13
Paramedical Studies *1	Merit	30	8	6	3	6		25	34	27	8					1			5	26	3			1	11	18		212
	Other	37	31	16	8	22	13	16	12	11	11	2	6	2	6	7	11	11	13	22	15	8	16	8	11	20	10	345
Engineering	Merit	156	27	9	2	48	3	54	67	19	44		1	1	6	4	1	3	3	42	6	1	10	1	9	7		524
- •	Other	89	78	39	18	50	32	37	29	25	34	6	7	2	9	17	23	27	33	55	35	18	37	19	29	49	21	818
Architecture/Quantity	Merit	31	5	6		6		14	14	1	17				1	1		1	2	7			1		4	3		114
Surveying *2	Other	26	22	12	4	14	4	8	7	6	4	3	3	1	3	3	4	4	7	16	8	3	6	4	7	9	8	196

UNDERGRADUATE ADMISSIONS BY ACADEMIC STREAM, DISTRICT AND ADMITTED CATEGORY

(Academic Year 2009/2010)

Academic Stream		Colombo	Gampaha	Kalutara	Matale	Kandy	Nuwara Eliya	Galle	Matara	Hambantota	Jaffna	Kilinochchi	Mannar	Mullaitivu	Vavuniya	Trincomalee	Batticaloa	Ampara	Puttalam	Kurunegala	Anuradhapura	Polonnaruwa	Badulla	Monaragala	Kegalle	Ratnapura	Special Intake *	Total
Fashion Design &	Merit	13		1				5	9	1									1	1						3		34
Transport & Logistic Mgt	Other	9	5	3	2	4	1	3	1	1	1		1		1	1	1	1	1	5	2	1	2	1	3	4	4	58
Computer Sc./MIT/IT/ICT	Merit	143	13	20	1	25		48	49	10	18		1			2	9	17	5	27	2		1		4	8		403
*3	Other	71	63	29	16	42	23	28	24	18	22	3	10	3	10	15	18	21	24	44	24	14	28	14	24	40	24	652
Science * ⁴	Merit	478	113	108	15	189		201	178	58	68					1	2	6	10	159	16		13		71	37		1723
Science	Other	294	252	130	61	167	103	124	98	96	109	2	35	3	35	57	77	94	104	183	114	61	136	64	96	162	121	2778
Total	Merit	1770	758	579	151	694	114	1161	908	433	540	7	24	7	92	66	180	215	218	1012	221	43	214	145	483	619		10654
	Other	1091	869	445	206	596	350	424	335	292	427	91	117	89	138	210	286	349	368	629	398	217	433	213	334	550	1436	10893

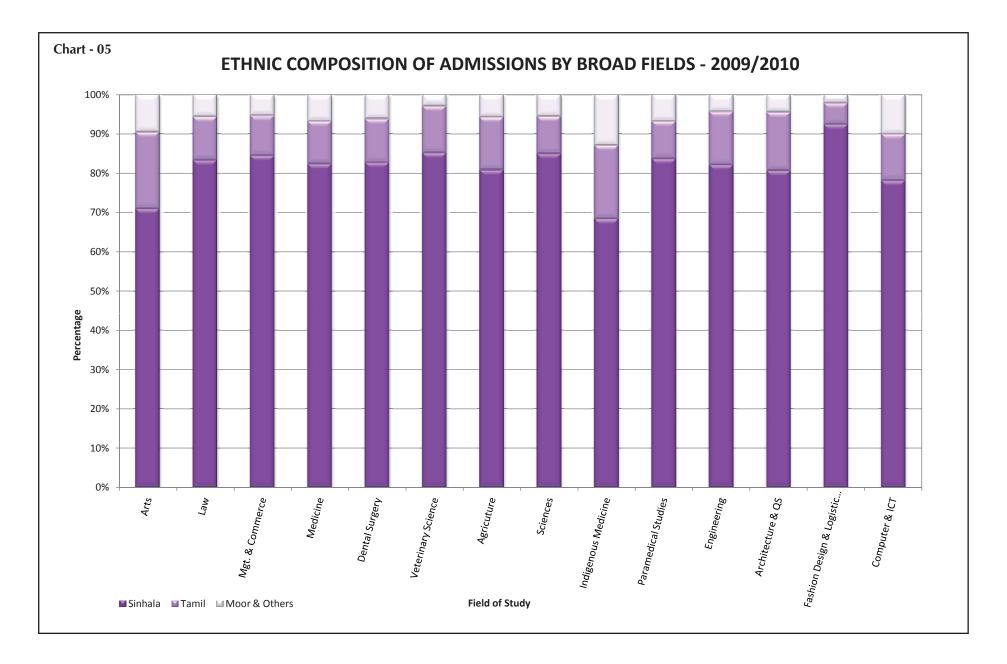
Notes :

(1) The row "other" shows students admitted under District quota, Educationally Disadvantage District quota and Special Intake together.

(2) Admission to Arts Degree course is purely on merit however, policy ensures the number selected from each district to not less than the number admitted in 1993/94. This adjustment is shown under the Other category.

(3) * Students admitted on the basis of special categories, on the recommendations of the Appeals committee and Additional Intake are shown under the "Special Intake" at the end of the listings of Districts.

(4) *1, *2, *3 & *4 refer the Notes (3), (4) (5) & (6) given under the Table 02 - 02.



UNDERGRADUATE ADMISSIONS BY ACADEMIC STREAM, HIGHER EDUCATIONAL INSTITUTION AND ETHNICITY (Academic Year 2009/2010)

Higher Educational Institution	Ethnicity	Arts	Law	Management & Commerce	Medicine	Dental Surgery	Veterinary Science	Agriculture	Indigenous Medicine	Paramedical Studies * ¹	Engineering	Architecture/Quantity Surveying * ²	Fashion Design & Transport & Logistic Mgt	Computer Sc./MIT/IT/ICT/BIS * ³	Science * ⁴	Total
	Sinhala	727	235	397	164					29					502	2054
Colombo	Tamil	20	6	21	17					2					30	96
COIOIIIDO	Moor	61	9	18	9										8	105
	Other	1	1	2												4
[1		1			
	Sinhala	524	41	135	187	67	86	192		145	289			37	525	2228
Peradeniya	Tamil	81	5		3	9	12	20		12	87			12	36	286
,	Moor	99	1	8	4	5	1	7		9	37			3	19	193
	Other	1			1		2									4
	Sinhala	678		1037	128					72				39	454	2408
	Tamil				128									39	454	2408 91
Sri Jayewardenepura	Moor	2		48 25	7					2				3	17	57
	Other	1		23	/					3				3	10	2
	Other	1		1												Z
	Sinhala	1049		499	149					42				41	499	2279
	Tamil	12		15	2					4				6	13	52
Kelaniya	Moor	7		18	8					4				3	17	57
	Other	4		3												7
	0.000															
	Sinhala										613	250	85	111		1059
	Tamil										93	46		12		156
Moratuwa	Moor										18	13		12		45
	Other											1				1
	Sinhala	6	18	68	14			2		45				64	40	257
Jaffna	Tamil	601	28	181	77			70	63	31				36	176	1263
Janna	Moor	23	9	11	9			3	9	13				21	20	118
	Other	1		1						1						3
[T								1		1 1			
	Sinhala	463		324	136			156		113	200			53	445	1890
Ruhuna	Tamil			2	1			2			1			3	7	16
	Moor	1		8	3			4		3	4			3	9	35
	Other	1														1

UNDERGRADUATE ADMISSIONS BY ACADEMIC STREAM, HIGHER EDUCATIONAL INSTITUTION AND ETHNICITY (Academic Year 2009/2010)

Higher Educational Institution	Ethnicity	Arts	Law	Management & Commerce	Medicine	Dental Surgery	Veterinary Science	Agriculture	Indigenous Medicine	Paramedical Studies *1	Engineering	Architecture/Quantity Surveying * ²	Fashion Design & Transport & Logistic Mgt	Computer Sc./MIT/IT/ICT/BIS * ³	Science *4	Total
	Sinhala	37		142	19			77	2	20					257	554
	Tamil	225		104	10			26		20					47	414
Eastern	Moor	61		25	25			19		5					42	177
	Other	2		23	25					5					.2	4
	outer			_												
	Sinhala	1		111										44	156	312
	Tamil	59		15										11	5	90
South Eastern	Moor	296		65										29	44	434
	Other															
										1						
	Sinhala	348		289	163			140						67	241	1248
Rajarata	Tamil	1		12	4			4						2	11	34 54
Rajarata	Moor	3		8	13			7						6	17	54
	Other			2											2	4
·																
	Sinhala	243		253				92						75	245	908
Sabaragamuwa	Tamil	17		3										2	24	46
Susaragamara	Moor	11		11				3						4	13	42
	Other															
		т т					1			1		1				
	Sinhala			227				94							265	586
Wayamba	Tamil			7				5							27	39
	Moor			12				9							22	39 43 3
	Other							2							1	3
	Cinhala	<u> </u>		0.2	I		1	0.4		1 1			1	70	10.4	422
	Sinhala			82				84 12					+	72 21	194 33	432
Uva Wellassa	Tamil			12										21	22	78
	Moor Other			/				5						9	22	43
	Other						1									1

UNDERGRADUATE ADMISSIONS BY ACADEMIC STREAM, HIGHER EDUCATIONAL INSTITUTION AND ETHNICITY (Academic Year 2009/2010)

Higher Educational Institution	Ethnicity	Arts	Law	Management & Commerce	Medicine	Dental Surgery	Veterinary Science	Agriculture	Indigenous Medicine	Paramedical Studies * ¹	Engineering	Architecture/Quantity Surveying * ²	Fashion Design & Transport & Logistic Mgt	Computer Sc./MIT/IT/ICT/BIS * ³	Science *4	Total
	Sinhala	391														391
Visual and Performing	Tamil	2														2
Arts	Moor	1														1
	Other															
		11											11			
	Sinhala								156							156
Institute of Indigenous	Tamil								17							17
Medicine	Moor								44							44
	Other								1							1
L	-1	1 1														
Gampaha	Sinhala								134							134
Gampana Wickremarachchi	Tamil															
Ayurveda Institute	Moor								1							1
Ayurveda Institute	Other															
				·											·	
	Sinhala													221		221
University of Colombo	Tamil													11		11
school of Computing	Moor													12		12
	Other													1		1
		1											1			
Swami Vipulananda	Sinhala	3														3
Institute of Aesthetic	Tamil	207														207
Studies	Moor	26														26
	Other															
	C: 1 - 1	4.1=0		0=0	0.00	~-	0.5	00-	000			0.5.5	0-		2000	17100
	Sinhala	4470	294	3564	960	67	86	837	292	466	1102	250		824	3823	17120
Total	Tamil	1227	39	429	127	9	12	139	80	53	181	46		125	426	2898
	Moor	592	19	216	78	5	1	57	54	37 1	59			105	249	1487
	Other	11	1	11	1		2	3	I	I		1		I	3	36

Note

(1) This excludes 6 students who were selected but not admitted due to not getting minimum requirements for common general paper.

(2) *1, *2, *3 & *4 refer the Notes (3), (4) (5) & (6) given under the Table 02 - 02.